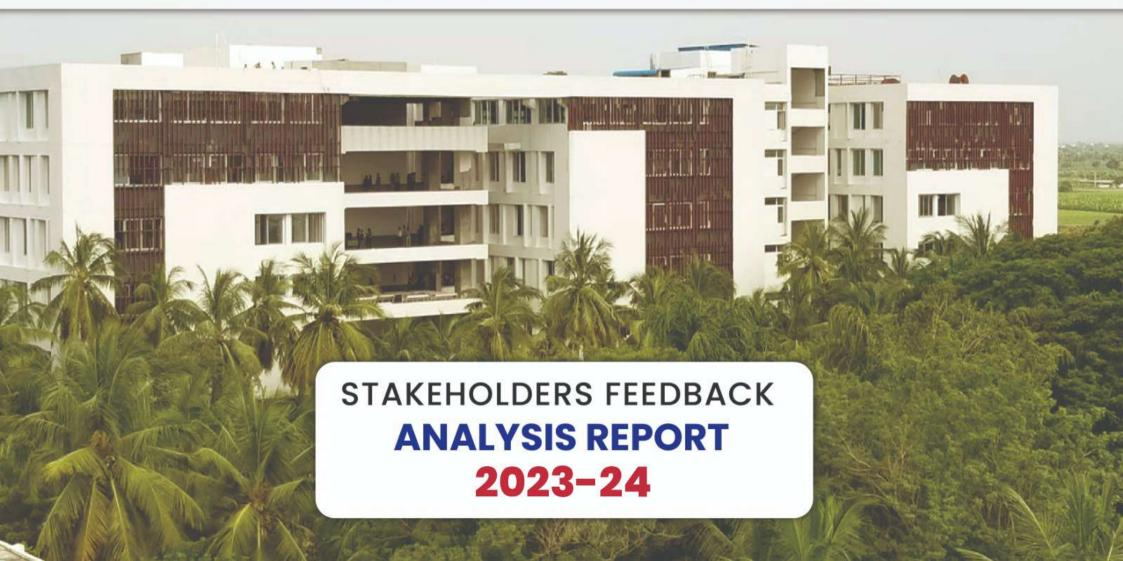


KONERU LAKSHMAIAH EDUCATION FOUNDATION

(Deemed to be University Estd. U/S 3 of the UGC Act 1956) Vaddeswaram, Guntur, Andhra Pradesh, India - 522 302





Koneru Lakshmaiah Education Foundation

(Category -1, Deemed to be University estd. u/s. 3 of the UGC Act, 1956)

Accredited by NAAC as 'A++' ❖ Approved by AICTE ❖ ISO 21001:2018 Certified

Campus: Green Fields, Vaddeswaram - 522 302, Guntur District, Andhra Pradesh, INDIA.

Phone No. +91 8645 - 350 200; www.klef.ac.in; www.klef.edu.in; www.kluniversity.in

Admin Off: 29-36-38, Museum Road, Governorpet, Vijayawada - 520 002. Ph: +91 - 866 - 3500122, 2576129

Department of MATHEMATICS

Feedback Analysis Report

A.Y. 2023-24

Table of Contents

S.No	Name of the Stakeholder Analysis	Page No.
1	Student Feedback Analysis	<u>NA</u>
2	Faculty Feedback Analysis	3
3	Parent Feedback Analysis	NA
4	Academic Peers Feedback Analysis	9
5	Alumni Feedback Analysis	NA
6	Industry / Employer Feedback Analysis	<u>18</u>

Department of Mathematics Koneru Lakshmaiah Education Foundation (K L Deemed to be University)

Faculty Feedback on Curriculum Analysis Report

Academic Year: 2023-2024 Semester -EVEN

PART - A

Q.No.	Excellent	Very Good	Good	Fair	Poor	Total
1	5	0	0	0	0	5
2	5	0	0	0	0	5
3	4	1	0	0	0	5
4	3	1	1	0	0	5
5	5	0	0	0	0	5
6	4	0	1	0	0	5
7	5	0	0	0	0	5
8	5	0	0	0	0	5
9	4	1	0	0	0	5
10	4	1	0	0	0	5
AVERAGE	4.4	0.4	0.2	0	0	5

Feedback Average Out of 5 Scale	4.84

PART - B

Questions and Options

		Each Question	n Feedback Avera	ge out of 5 Sca	ale	
Q.NO.1	Aims and objective	s of the syllabi are well	defined and clear to teach	ers and students.		5
OPTIONS	Strongly Agree	Agree	Not Sure	Disagree	Strongly Disagree	7
Q.NO.2	The curriculum pro	vides opportunity for tl	he conducting research and	l project related activ	ities.	5
OPTIONS	Strongly Agree	Agree	Not Sure	Disagree	Strongly Disagree	,
Q.NO.3	The depth of the co	ourse content is adequa	ate to have significant learn	ing outcomes.	•	4.8
OPTIONS	Strongly Agree	Agree	Not Sure	Disagree	Strongly Disagree	4.0
Q.NO.4	he opinion of the f	aculty members are tak	en in to account during cu	rriculum revision.		
OPTIONS	Strongly Agree	Agree	Not Sure	Disagree	Strongly Disagree	4.4
Q.NO.5	The learning outco	mes of the curriculum a	re of local, national and gl	obal standard.		
OPTIONS	Strongly Agree	Agree	Not Sure	Disagree	Strongly Disagree	5
Q.NO.6	The pre-requisite of	ourses are appropriate	for this course.			
OPTIONS	Strongly Agree	Agree	Not Sure	Disagree	Strongly Disagree	4.6
Q.NO.7	The students attair	the POs, COs and PSO	s satisfactorily.	•	•	
OPTIONS	Strongly Agree	Agree	Not Sure	Disagree	Strongly Disagree	5
Q.NO.8	The curriculum has	the potential in develo	ping the habit of self learn	ing among the stude	nts.	
OPTIONS	Strongly Agree	Agree	Not Sure	Disagree	Strongly Disagree	5
Q.No.9	The course/syllabus has a good balance between theory and Laboratory-work.					
OPTIONS	Strongly Agree	Agree	Not Sure	Disagree	Strongly Disagree	4.8
Q.NO.10	Evaluation of the c	ourse is appropriate to	discriminate the students.			
OPTIONS	Strongly Agree	Agree	Not Sure	Disagree	Strongly Disagree	4.8

PART - C

Question Wise Analysis

Q.NO.1		Aims and objectives of the syllabi are well defined and clear to teachers and students.							
OPTIONS	A	В	С	D	E	Alumini			
OPTIONS	Strongly Agree	Agree	Not Sure	Disagree	Strongly Disagree	Alullilli			
RESULT	5	0	0	0	0	5			
RESULI	Excellent	Very Good	Good	Fair	Poor	Total			

A: Options Wise Faculty Count


■ Series:

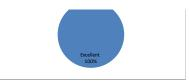
B: Options Wise Faculty Count %
VePfilio@lood

C: Options Wise Faculty Count
%
(With Respect to Option

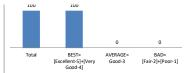
D: Feedback Analysis T-B-A-B%

100 100



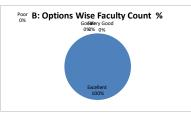





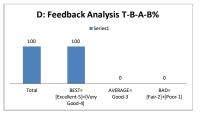


Q.NO.2		The curriculum provides opportunity for the conducting research and project related activities.						
OPTIONS	A	В	С	D	E	Alumini		
OPTIONS	Strongly Agree	Agree	Not Sure	Disagree	Strongly Disagree	Alumini		
DECLUT	5	0	0	0	0	5		
RESULT	Excellent	Very Good	Good	Fair	Poor	Total		



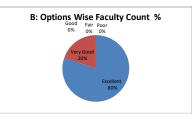





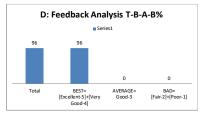


Q.NO.3		The depth of the course content is adequate to have significant learning outcomes.						
OPTIONS	A	В	С	D	E	Alumini		
OPTIONS	Strongly Agree	Agree	Not Sure	Disagree	Strongly Disagree	Alumini		
DECLUT	4	1	0	0	0	5		
RESULT	Excellent	Very Good	Good	Fair	Poor	Total		



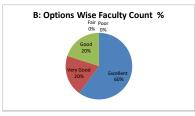


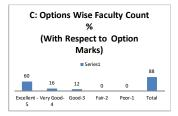


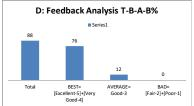


Q.NO.4		he opinion of the faculty members are taken in to account during curriculum revision.				
OPTIONS	A	В	С	D	E	Alumini
	Strongly Agree	Agree	Not Sure	Disagree	Strongly Disagree	Alullilli
RESULT	3	1	1	0	0	5
	Excellent	Very Good	Good	Fair	Poor	Total









Q.NO.5		The learning outcomes of the curriculum are of local, national and global standard.					
OPTIONS	A	В	С	D	E	Alumini	
	Strongly Agree	Agree	Not Sure	Disagree	Strongly Disagree	Alullilli	
RESULT	5	0	0	0	0	5	
	Excellent	Very Good	Good	Fair	Poor	Total	

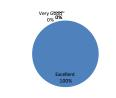
A: Options Wise Faculty Count

Fair 0% B: Options Wise Faculty Count %

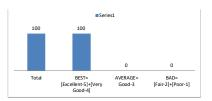
C: Options Wise Faculty Count

D: Feedback Analysis T-B-A-B%



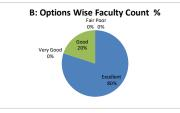




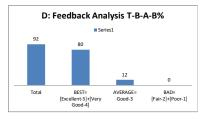


Q.NO.6		The pre-requisite courses are appropriate for this course.					
ORTIONS	A	В	С	D	E	Alumini	
OPTIONS	Strongly Agree	Agree	Not Sure	Disagree	Strongly Disagree	Alullilli	
DECLUT	4	0	1	0	0	5	
RESULT	Excellent	Very Good	Good	Fair	Poor	Total	

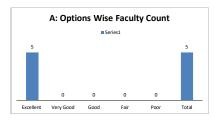


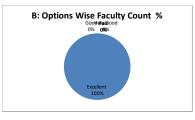




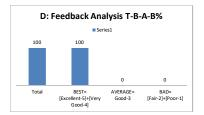


Q.NO.7		The students attain the POs, COs and PSOs satisfactorily.						
OPTIONS	A	В	С	D	E	Alumini		
	Strongly Agree	Agree	Not Sure	Disagree	Strongly Disagree	Alullilli		
RESULT	5	0	0	0	0	5		
	Excellent	Very Good	Good	Fair	Poor	Total		

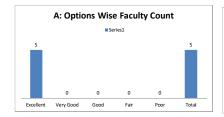









Q.NO.8		The curriculum has the potential in developing the habit of self learning among the students.					
OPTIONS	A	В	С	D	E	Alumini	
OFTIONS	Strongly Agree	Agree	Not Sure	Disagree	Strongly Disagree	Alullilli	
DECLUT	5	0	0	0	0	5	
RESULT	Excellent	Very Good	Good	Fair	Poor	Total	







D:	Feedback An	alysis T-B-	A-B%
	■ Se	ries1	
100	100		
		0	0
Total	BEST= [Excellent-5]+[Very	AVERAGE= Good-3	BAD= [Fair-2]+[Poor-1]
	Good-4]		. 7.01

Q.No.9		The course/syllabus has a good balance between theory and Laboratory-work.									
OPTIONS	A	В	С	D	E	Alumini					
OPTIONS	Strongly Agree	Agree	Not Sure	Disagree	Strongly Disagree	Alumini					
RESULT	4	1	0	0	0	5					
VESOFI	Excellent	Very Good	Good	Fair	Poor	Total					

A: Options Wise Faculty Count

Culty Count


B: Options Wise Faculty Count %

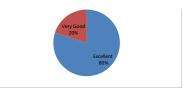
Good Fair Poor

ON ON ON ON

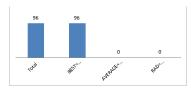
C: Options Wise Faculty Count
%

D: Feedback Analysis T-B-A-B%



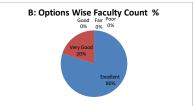





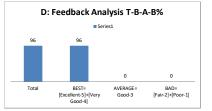


Q.NO.10		Evaluat	ion of the course is appropriate	to discriminate the stude	nts.	
OPTIONS	A	В	С	D	E	Alumini
OPTIONS	Strongly Agree	Agree	Not Sure	Disagree	Strongly Disagree	Alumini
RESULT	4	1	0	0	0	5
KESULI	Excellent	Very Good	Good	Fair	Poor	Total





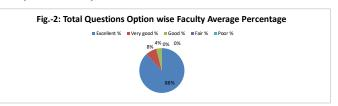


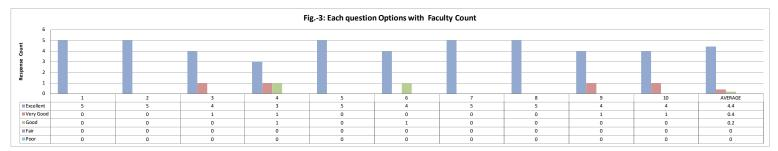


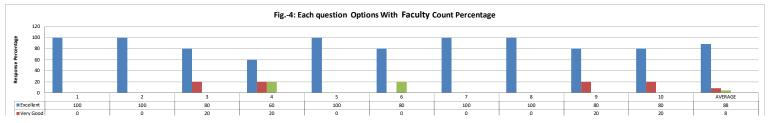
PART - D

Faculty Feedback on Curriculum Analysis Summary

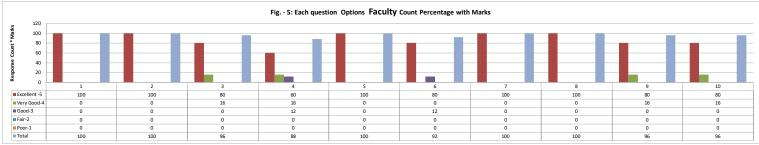









		-									
	0										
■ Fair	0	0	0	0	0	0	0	0	0	0	0
■ Poor	0	0	0	0	0	0	0	0	0	0	0





PART - E

Most Positive and Negative Response Feedback Questions - Analysis and Action Taken

Most Positive Resp	onse Fee	dback Questions	
Sl.No.		Q.No.	Question
N_1	1		Aims and objectives of the syllabi are well defined and clear to teachers and students.
N_2	2		The curriculum provides opportunity for the conducting research and project related activities.
N_3	5		The learning outcomes of the curriculum are of local, national and global standard.

Most Negative Respo	onse Feedback Questions	
Sl.No.	Q.No.	Question
N_1	4	The opinion of the faculty members are taken in to account during curriculum revision.
N_2		
N_3		

Action Taken on Nega	tive Response Fee	lback Questions											
Sl.No.	Q.No.	Analysis	Action Taken	Feedback After Action	Department	Program	Specialization	DAC No.	Page No.	Date	BOS No.	Page No.	Date
N_1	4	Well taken to modify the syllabus revision	After taking feedback from faculty DAC and BOS conducted	Recommended the courses to BOS	Mathematics	M.Sc.(Computational Mathematics.)	No	1/2022-23	2	3/11/2023	11/2022-23	2	3/21/2023
N_2													
N_3					•								

SI.No.	Faculty Details	Recommendations / Suggestion(s)	Analysis	Action Taken	y other Remai	Department	Program	Specialization	DAC No.	Page No.	Date	BOS No.	Page No.	Date
1	Dr. V.S.Bhagavan, Professor, Department of Mathematics, KLEF,Guntur. Contact No.9440981317	Recommended to offer a new program with Computational Mathematics courses	As per suggestions, in BOS also discussed and approved the same.	Recommended the courses to BOS		Mathematics	M.Sc.(Computational Mathematics.)	No	1/2022-23	2	3/11/2023	11/2022-23	2	3/21/202
2	Dr. N. Srimannarayana, Professor, Department of Mathematics, KLEF, Guntur. Contact No. 9490112500/ Email: sriman72@kluniversity.in	Recommended to offer a new program with Computational Mathematics courses	As per suggestions, in BOS also discussed and approved the same.	Recommended the courses to BOS		Mathematics	M.Sc.(Computational Mathematics.)	No	1/2022-23	2	3/11/2023	11/2022-23	2	3/21/202

3	Dr.Ch.V.Ramanamurthy, Professor, Department of Mathematics, KLEF,Guntur. Contact No. 9701835094/ Email: ramanamurthy@kluniver sity.in	Recommended to offer a new program with Computational Mathematics courses	As per suggestions, in BOS also discussed and approved the same.	Recommended the courses to BOS	Mathematics	M.Sc.(Computational Mathematics.)	No	1/2023-23	2	3/11/2023	11/2022-23	2	3/21/2023
4	Dr. G. V. Ramana Reddy, Professor, Department of Mathematics, KLEF, Guntur. Contact No. 8500031137 / Email: gvr1976@kluniversity.in	Recommended to offer a new program with Computational Mathematics courses	As per suggestions, in 805 also discussed and approved the same.	Recommended the courses to BOS	Mathematics	M.Sc.{Computational Mathematics.}	No	1/2022-23	2	3/11/2023	11/2022-23	2	3/21/2023
5.	Dr. S. V. Subrahmanyam, Assistant Professor, Department of Mathematics, KLEF, Guntur. Contact No. 7207868681 / Email: subrahmanyam@kluniver sity in	Recommend to initiate the M.Sc (Applied Mathematics) with computer specialization	As per suggestions, in BOS also discussed and approved the specialization courses in the new program.	Recommended the courses to BOS	Mathematics	M.Sc.(Computational Mathematics.)	No	1/2023-23	2	3/11/2023	11/2022-23	z	3/21/2023

Dr. B.V. APPA RAO

Professor & Head Dept. of Mathematics KLEF, (Deemed to be University) Green Fields, Vaddeswaram-522 302, Guntur Dist., A.P., India.

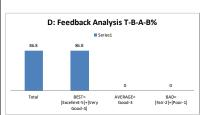
Department of Mathematics Koneru Lakshmaiah Education Foundation (K L Deemed to be University)

Academic Peers Feedback on Curriculum Analysis Report

Academic Year: 2023-2024 Semester - EVEN

PART - A

Q.No.	Excellent	Very Good	Good	Fair	Poor	Total
1	3	0	0	0	0	3
2	3	0	0	0	0	3
3	1	2	0	0	0	3
4	1	2	0	0	0	3
5	1	2	0	0	0	3
6	1	2	0	0	0	3
7	1	2	0	0	0	3
8	3	0	0	0	0	3
9	3	0	0	0	0	3
10	3	0	0	0	0	3
11	3	0	0	0	0	3
12	1	2	0	0	0	3
13	0	3	0	0	0	3
14	0	0	1	1	0	3
15	1	2	0	0	0	3
16	1	2	0	0	0	3
17	3	0	0	0	0	3
18	3	0	0	0	0	3
19	3	0	0	0	0	3
20	0	0	1	2	0	3
AVERAGE	1.75	0.95	0.1	0.15	0	3



Feedback Average Out of 5 Scale

4.39

PART - B

Questions and Options

		Each Que	stion Feedback Average	out of 5 Scale		
Q.NO.1	How do you rate the s	equence of the Courses provide	d in the curriculum?			5
OPTIONS	Excellent	Very Good	Good	Average	Poor	3
Q.NO.2	How do you rate the s	yllabus of the courses in relation	to the competencies expected	out of the course?		5
OPTIONS	Excellent	Very Good	Good	Average	Poor	3
Q.NO.3	How do you rate the s	tructure framed for entire progr	am?			4.34
OPTIONS	Excellent	Very Good	Good	Average	Poor	4.54
Q.NO.4	How do you rate the s	equence of the units in the cour	se?			4.34
OPTIONS	Excellent	Very Good	Good	Average	Poor	4.34
Q.NO.5	How do you rate the a	llocation of the credits to the co	urses?			4.34
OPTIONS	Excellent	Very Good	Good	Average	Poor	4.54
Q.NO.6	How do you rate the d	listribution of the contact hours	among the course components	(L-T-P)?		4.34
OPTIONS	Excellent	Very Good	Good	Average	Poor	4.34
Q.NO.7	How do you rate the o	ffering of the electives in terms	of their relevance to the speci	alization streams?		4.34
OPTIONS	Excellent	Very Good	Good	Average	Poor	4.54
Q.NO.8	How do you rate the e	lectives offered in relation to th	e Technological advancements	?		5
OPTIONS	Excellent	Very Good	Good	Average	Poor	,
Q.No.9	How do you rate the r	elevance of the Text Books and	reference books by their Inter	rnational recognition to the Co	ourses?	5
OPTIONS	Excellent	Very Good	Good	Average	Poor	,
Q.NO.10	How do you rate the s	equence of the Courses that you	u have studied are in sequence	to what you have studied in	the previous semester?	5
OPTIONS	Excellent	Very Good	Good	Average	Poor	,
Q.NO.11	Rate the Size of syllab	us in terms of the load on the st	udent			5
OPTIONS	Excellent	Very Good	Good	Average	Poor	,
	Rate the courses in ter	ms of extra learning or self learn	ning considering the design of	the courses		4.34
OPTIONS	Excellent	Very Good	Good	Average	Poor	4.34
Q.NO.13	Rate the courses in ter	ms of sequence of offering con-	sidering whether the preceding	courses have been covered.		4
OPTIONS	Excellent	Very Good	Good	Average	Poor	
	How do you Rate the	loading of the courses in a seme	ester?			1.67
OPTIONS	Excellent	Very Good	Good	Average	Poor	1.07
Q.NO.15	How do you rate the e	valuation scheme designed for o	each of the course?			4.34
OPTIONS	Excellent	Very Good	Good	Average	Poor	4.34
Q.NO.16	How do you rate the o	bjectives stated for each of the	course?			4.34
OPTIONS	Excellent	Very Good	Good	Average	Poor	4.54
Q.NO.17	How do you rate comp	petencies expected out of the co	urse?			5
OPTIONS	Excellent	Very Good	Good	Average	Poor	,
Q.NO.18	How do you rate the c	composition of the courses in ter	ms of Basic science, Engineer	ing science, Humanities, Disc	ipline core, discipline elective,	5
OPTIONS	Excellent	Very Good	Good	Average	Poor	,
Q.NO.19	How do you rate the r	ercentage of courses having LA	B components?	·		5

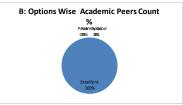
OPTIONS	Excellent	Very Good	Good	Average	Poor	,
Q.NO.20	How do you rate the domain used for designing the experiments for the LAB components?					
OPTIONS	Excellent	Very Good	Good	Average	Poor	2.34


PART - C

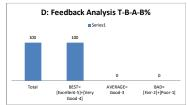
Question Wise Analysis

Q.NO.1	How do you rate the sequence of the Courses provided in the curriculum?							
OPTIONS	A	В	C	D	E	Academic		
	Excellent	Very Good	Good	Average	Poor	Peers		
RESULT	3	0	0	0	0	3		
	Excellent	Very Good	Good	Fair	Poor	Total		




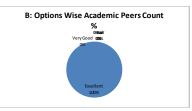





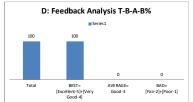


Q.NO.2		How do you rate the syllabus of the courses in relation to the competencies expected out of the course?						
OPTIONS	A	В	C	D	E	Academic		
	Excellent	Very Good	Good	Average	Poor	Peers		
RESULT	3	0	0	0	0	3		
RESULI	Excellent	Very Good	Good	Fair	Poor	Total		

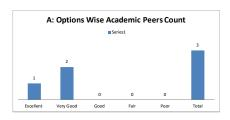


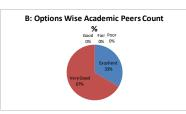






Q.NO.3		How do you rate the structure framed for entire program?						
OPTIONS	A	В	С	D	E	Academic		
OPTIONS	Excellent	Very Good	Good	Average	Poor	Peers		
RESULT	1	2	0	0	0	3		
KEJOLI	Excellent	Very Good	Good	Fair	Poor	Total		



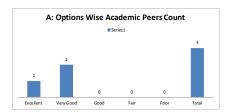


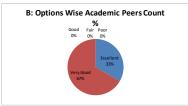


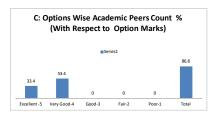
L	: Feedback An	alysis T-B-A	-В%				
Series1							
86.8	86.8						
		0	0				
Total	BEST=	AVERAGE=	BAD=				
	[Excellent-5]+[Very Good-4]	Good-3	[Fair-2]+[Poor-1]				

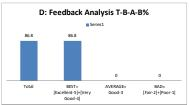
Q.NO.4	How do you rate the sequence of the units in the course?								
	A	В	C	D	E	Academic			
OPTIONS	Excellent	Very Good	Good	Average	Poor	Peers			
RESULT	1	2	0	0	0	3			

Excellent Very Good Good Fair Poor Total

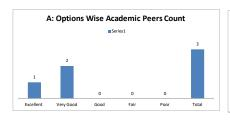


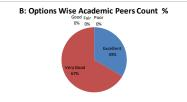


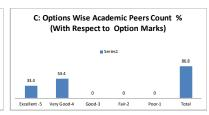


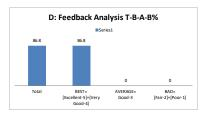


Q.NO.5		How do you rate the allocation of the credits to the courses?							
OPTIONS	A	В	C	D	E	Academic			
	Excellent	Very Good	Good	Average	Poor	Peers			
RESULT	1	2	0	0	0	3			
KESULI	Excellent	Very Good	Good	Fair	Poor	Total			

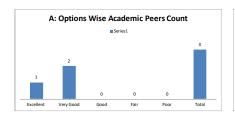


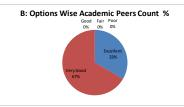


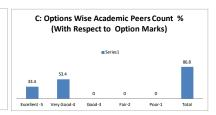


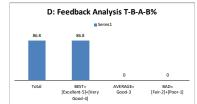


Q.NO.6		How do you rate the distribution of the contact hours among the course components (L-T-P)?							
OPTIONS	A	В	C	D	E	Academic			
	Excellent	Very Good	Good	Average	Poor	Peers			
RESULT	1	2	0	0	0	3			
	Excellent	Very Good	Good	Fair	Poor	Total			

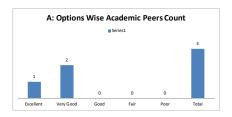


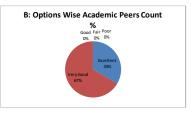


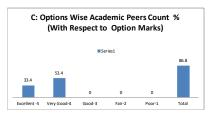




	Q.NO.7		How do you rate the offering of the electives in terms of their relevance to the specialization streams?							
	OPTIONS	A	В	С	D	E	Academic			
		Excellent	Very Good	Good	Average	Poor	Peers			
	RESULT	1	2	0	0	0	3			
	KESULI	Excellent	Very Good	Good	Fair	Poor	Total			




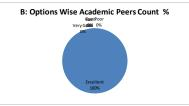





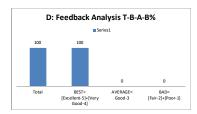
Q.NO.8 How do you rate the electives offered in relation to the Technological advancements?

OPTIONS	A	В	C	D	E	Academic
	Excellent	Very Good	Good	Average	Poor	Peers
RESULT	3	0	0	0	0	3
	Excellent	Very Good	Good	Fair	Poor	Total

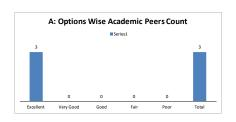


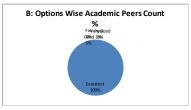


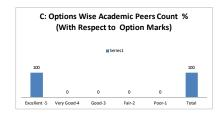





Q.No.9	Н	How do you rate the relevance of the Text Books and reference books by their International recognition to the Courses?							
OPTIONS	A	В	С	D	E	Academic			
	Excellent	Very Good	Good	Average	Poor	Peers			
RESULT	3	0	0	0	0	3			
	Excellent	Very Good	Good	Fair	Poor	Total			



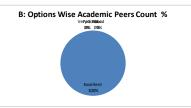








Q.NO.10	How do yo	How do you rate the sequence of the Courses that you have studied are in sequence to what you have studied in the previous semester?						
OPTIONS	A	В	C	D	E	Academic		
	Excellent	Very Good	Good	Average	Poor	Peers		
RESULT	3	0	0	0	0	3		
KESULI	Excellent	Very Good	Good	Fair	Poor	Total		



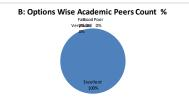


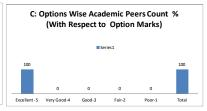


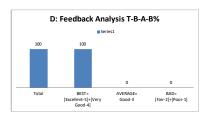


Q.NO.11		Rate the Size of syllabus in terms of the load on the student						
OPTIONS	A	В	С	D	E	Academic		
OPTIONS	Excellent	Very Good	Good	Average	Poor	Peers		
RESULT	3	0	0	0	0	3		
	Excellent	Very Good	Good	Fair	Poor	Total		

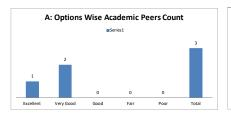


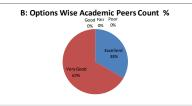


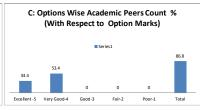


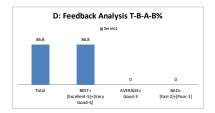


Q.NO.12		Rate the courses in terms of extra learning or self learning considering the design of the courses										
OPTIONS	A	В	С	D	E	Academic						
	Excellent	Very Good	Good	Average	Poor	Peers						
RESULT	1	2 0 0		0	0	3						
	Fusallant	Ven. Cond	Cond	Fair	Deer	Total						

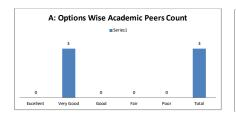


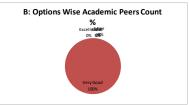


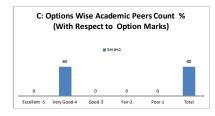





Q.NO.13		Rate the courses in terms of sequence of offering considering whether the preceding courses have been covered.										
	A	В	C D		E	Academic						
OPTIONS	Excellent	Very Good	Good	Average	Poor	Peers						
RESULT	0	3	0	0	0	3						
	Excellent	Very Good	Good	Fair	Poor	Total						

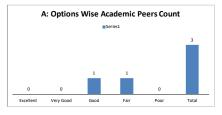


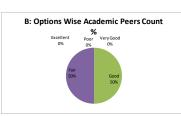


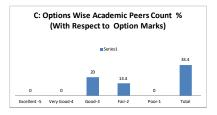





Q.NO.14		How do you Rate the loading of the courses in a semester?											
OPTIONS	A	В	C	D	E	Academic							
	Excellent	Very Good	Good	Average	Poor	Peers							
RESULT	0	0	1	1	0	3							
	Excellent	Very Good	Good	Fair	Poor	Total							

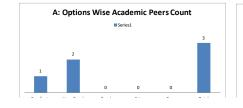


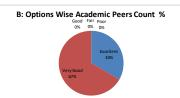


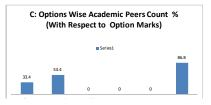




Q.NO.15	How do you rate the evaluation scheme designed for each of the course?									
OPTIONS	A	B C D		E	Academic					
	Excellent	Very Good	Good	Average	Poor	Peers				
RESULT	1	2	0	0	0	3				
	Excellent	Very Good	Good	Fair	Poor	Total				



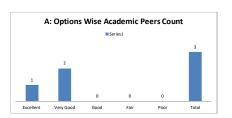


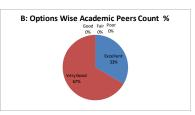


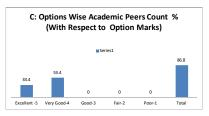


Excellent Very Good Good Fair Poor Total | Excellent - 5 Very Good-4 Good-3 Fair-2 Poor-1 Total | Good-4|

Q.NO.16		How do you rate the objectives stated for each of the course?										
OPTIONS	A	В	C	D	E	Academic						
	Excellent	Very Good	Good	Average	Poor	Peers						
RESULT	1	2	0	0	0	3						
KESULI	Evcellent	Very Good	Good	Fair	Poor	Total						

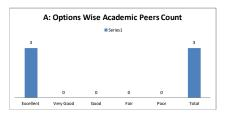


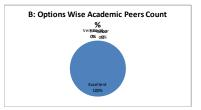




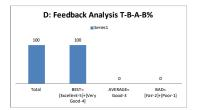


Q.NO.17		How do you rate competencies expected out of the course?									
OPTIONS	A	В	С	D	E	Academic					
	Excellent	Very Good	Good	Average	Poor	Peers					
RESULT	3	0	0	0	0	3					
	Excellent	Very Good	Good	Fair	Poor	Total					




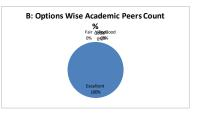


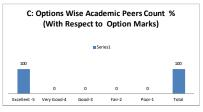


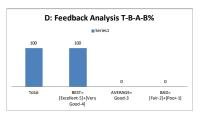


Q.NO.18	How do you rate the	How do you rate the composition of the courses in terms of Basic science, Engineering science, Humanities, Discipline core, discipline elective, open elective, project etc.?									
OPTIONS	A	В	C	D	E	Academic					
	Excellent	Very Good	Good	Average	Poor	Peers					
RESULT	3	0	0	0	0	3					
	Excellent	Very Good	Good	Fair	Poor	Total					











Q.NO.19		How do you rate the percentage of courses having LAB components?									
OPTIONS	A	В	С	D	E	Academic					
	Excellent	Very Good	Good	Average	Poor	Peers					
RESULT	3	0	0	0	0	3					
	Excellent	Very Good	Good	Fair	Poor	Total					









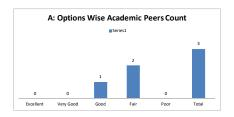


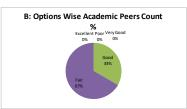


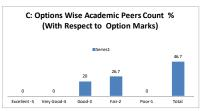


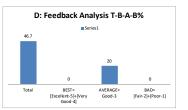


Q.NO.20		How do you rate the domain used for designing the experiments for the LAB components?											
OPTIONS	A	В	С	D	E	Academic							
	Excellent	Very Good	Good	Average	Poor	Peers							
RESULT	0	0	1	2	0	3							
	Excellent	Very Good	Good	Fair	Poor	Total							



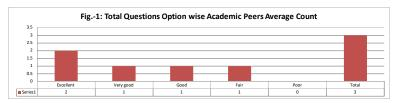


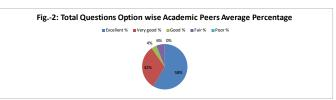


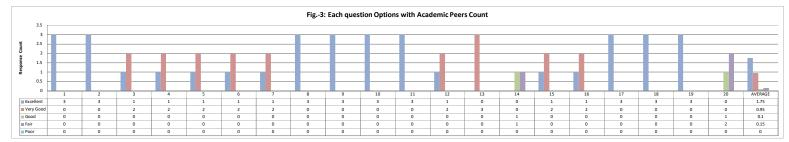


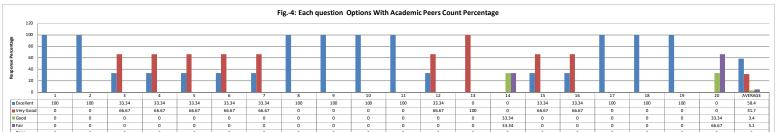
PART - D

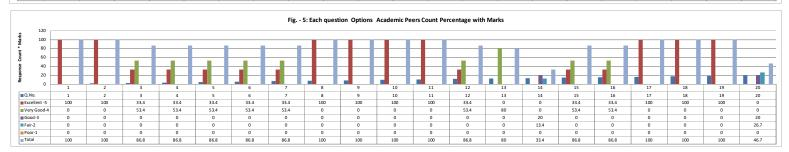
Academic Peers Feedback on Curriculum Overall Analysis














PART - E

Most Positive and Negative Response Feedback Questions - Analysis and Action Taken

Most Positive Respo	Most Positive Response Feedback Questions							
Sl.No.	Q.No.	Question						
N_1	19	How do you rate the percentage of courses having LAB components?						
N_2	17	How do you rate competencies expected out of the course?						
N_3	2	How do you rate the syllabus of the courses in relation to the competencies expected out of the course?						

Most Negative Respon	se Feedback Questions	
SI.No.	Q.No.	Question
N_1	14	How do you Rate the loading of the courses in a semester?
N_2	20	How do you rate the domain used for designing the experiments for the LAB components?
N_3		

Action Taken on Negati	ive Response Feedback Que	estions											
SI.No.	Q.No.	Analysis	Action Taken	Feedback After Action Taken	Department	Program	Specialization	DAC No.	Page No.	Date	BOS No.	Page No.	Date
N_1	14	Due to pandamic some of the students missed regular classes. They felt load is more on them to cover the topics.	Conducted extra classes after college regular timings.	Students get confidence to give exam.	Maths	M.Sc.(Computati onal Mathematics)	NO	1/2022-23	2	3/11/2023	11/2022-23	2	3/21/2023
N_2	20	Due to health issues, some of the students unable to do more LABs. They get confuse on MATLab codes.	Conducted extra classes on Matlab codes	Students gain knowledge and completed all the lab experiments with a good project design.		M.Sc.(Computati onal Mathematics)	NO	1/2022-23	2	3/11/2023	11/2022-23	2	3/21/2023
N_3													

il.No.	Academic Peers Details	Recommendations / Suggestion(s)	Analysis	Action Taken	Any other Remarks	Department	Program	Specialization	DAC No.	Page No.	Date	BOS No.	Page No.	Date
1	Dr. Natesan Snnivasan , Professor, Department of Mathematics Indian Institute of Technology Guwahat - 781 039, INDIA. Phone: 91-361-2582613 Email: natesan.iitg@grnail.com	As per the present needs of the industry, the syllabus and curriculum of Y23 is recommended for Y23 admitted students.	Introduced the new courses as per the present industry needs.	As per their suggestions approved all the points in BOS.		Maths:	M.Sc.(Computational Onal Mathematics)	No	1/2022-23	2	3/11/2023	11/2022-23	2	3/21/202
2	Dr E Suresh Babu Associate Professor, Department of CSE NIT, Warangal Email:esbabu@nitw.ac.in Mobile NO::9440959713	All the points in DAC are recommended.	As per present industry requirements some subjets/concepts are required.	Approved the points in BOS		Maths	M.Sc.(Computational Mathematics)	No	1/2022-23	2	3/11/2023	11/2022-23	2	3/21/2023

Dr. B.V. APPA RAO

Professor & Head Dept. of Mathematics KLEF, (Deemed to be University) Green Fields, Vaddeswaram-522 392, Guntur Dist., A.P., India.

Department of Mathematics Koneru Lakshmaiah Education Foundation (K L Deemed to be University)

Industry Personnel Feedback on Curriculum Analysis Report Academic Year: 2023-2024 Semester - EVEN

PART - A

Q.No.	Excellent	Very Good	Good	Fair	Poor	Total
1	0	2	0	0	0	2
2	0	2	0	0	0	2
3	0	2	0	0	0	2
4	0	2	0	0	0	2
5	1	1	0	0	0	2
6	1	1	0	0	0	2
7	1	1	0	0	0	2
8	1	1	0	0	0	2
9	1	1	0	0	0	2
10	0	1	0	1	0	2
AVERAGE	0.5	1.4	0	0.1	0	2

Feedback Average Out of 5 Scale	4.15

PART - B

Questions and Options

		Each Ougstin	n Feedback Average	out of E Coolo			
Q.NO.1	 	evance of the courses in relation		out or 5 State			
-						4	
OPTIONS	Excellent	Very Good	Good	Average	Poor		
Q.NO.2	How do you rate the	sufficiency of the courses relate	d to industry that are include	ed in the program?		4	
OPTIONS	Excellent	Very Good	Good	Average	Poor	-	
Q.NO.3	How do you rate the	competencies in relation to the	course content?			4	
OPTIONS	Excellent	Very Good	Good	Average	Poor	-	
Q.NO.4	How do you rate the	sequence of the units in the syll	abus?			4.5	
OPTIONS	Excellent	Very Good	Good	Average	Poor	4.5	
Q.NO.5	How do you rate the	relevance of the topics to the Ir	idustry?			4.5	
OPTIONS	Excellent	Very Good	Good	Average	Poor	4.5	
Q.NO.6	Q.NO.6 Rate the offering of the in relation to the specialization streams?						
OPTIONS	Excellent	Very Good	Good	Average	Poor	4.5	
Q.NO.7	How do you rate the	offering of the electives in relati	on to the Technological adva	incements?		4.5	
OPTIONS	Excellent	Very Good	Good	Average	Poor	4.5	
Q.NO.8	How do you rate the	courses which are skills related	suiting to the Industry inclu	ded into the programs?		4.5	
OPTIONS	Excellent	Very Good	Good	Average	Poor	4.5	
Q.No.9	How do you gate the applicability of the domains and the tools used for designing the experiments in terms of existing practices in the						
OPTIONS	Excellent	Very Good	Good	Average	Poor		
Q.NO.10	How do you rate the	experiments in terms of their re	levance to the real life applic	ation?	·	4.15	
OPTIONS	Excellent	Very Good	Good	Average	Poor	4.15	

PART - C


Question Wise Analysis

Q.NO.1	How do you rate relevance of the courses in relation to the program?							
OPTIONS	A	В	C	D	E	Industry		
OPTIONS	Excellent	Very Good	Good	Average	Poor	Personnels		
RESULT	0	1	0	0	0	1		
KESULI	Evcellent	Very Good	Good	Fair	Poor	Total		











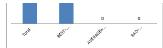
20

Series1

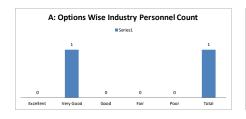


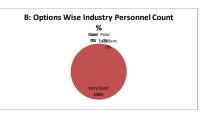




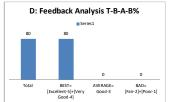


Q.NO.2		How do you rate the sufficiency of the courses related to industry that are included in the program?									
OPTIONS	A	В	C	D	E	Industry					
OPTIONS	Excellent	Very Good	Good	Average	Poor	Personnels					
RESULT	0	1	0	0	0	1					
RESULI	Excellent	Very Good	Good	Fair	Poor	Total					

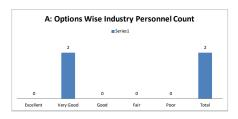


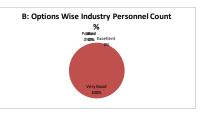




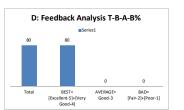


Q.NO.3		How do you rate the competencies in relation to the course content?							
OPTIONS	A	В	С	D	E	Industry			
OPTIONS	Excellent	Very Good	Good	Average	Poor	Personnels			
RESULT	0	2	0	0	0	2			
RESULI	Excellent	Very Good	Good	Fair	Poor	Total			

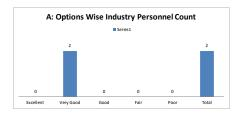


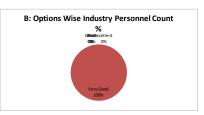




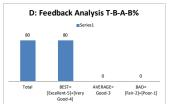


	Q.NO.4		How do you rate the sequence of the units in the syllabus?								
OPTIONS	A	В	С	D	E	Industry					
	OPTIONS	Excellent	Very Good	Good	Average	Poor	Personnels				
	RESULT	0	2	0	0	0	2				
	KESOLI	Excellent	Very Good	Good	Fair	Poor	Total				










Q.NO.5		How do you rate the relevance of the topics to the Industry?							
OPTIONS	A	В	C	D	E	Industry			
OPTIONS	Excellent	Very Good	Good	Average	Poor	Personnels			
RESULT	1	1	0	0	0	2			
KESULI	Excellent	Very Good	Good	Fair	Poor	Total			

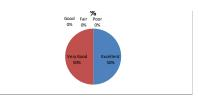
A: Options Wise Industry Personnel Count

B: Options Wise Industry Personnel Count

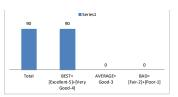
C: Options Wise Industry Personnel

D: Feedback Analysis T-B-A-B%

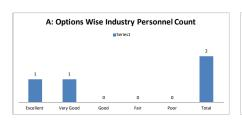


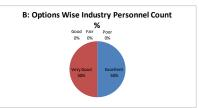




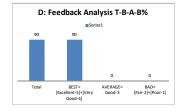


Q.NO.6		Rate the offering of the in relation to the specialization streams?								
OPTIONS	A	В	C	D	E	Industry				
OFTIONS	Excellent	Very Good	Good	Average	Poor	Personnels				
RESULT	1	1	0	0	0	2				
KESULI	Excellent	Very Good	Good	Fair	Poor	Total				

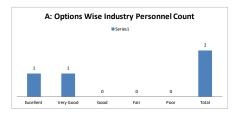


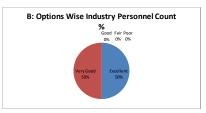




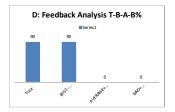


Q.NO.7		How do you rate the offering of the electives in relation to the Technological advancements?								
OPTIONS	A	В	C	D	E	Industry				
OPTIONS	Excellent	Very Good	Good	Average	Poor	Personnels				
RESULT	1	1	0	0	0	2				
	Excellent	Very Good	Good	Fair	Poor	Total				

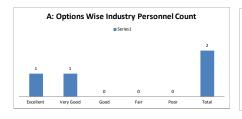


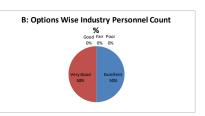






Q.NO.8	How do you rate the courses which are skills related suiting to the Industry included into the programs?						
OPTIONS	A	В	С	D	E	Industry	
OPTIONS	Excellent	Very Good	Good	Average	Poor	Personnels	
RESULT	1	1	0	0	0	2	
KESOLI	Excellent	Very Good	Good	Fair	Poor	Total	




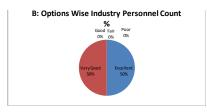




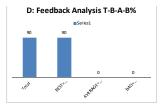


Q.No.9	How do you rate the applicability of the domains and the tools used for designing the experiments in terms of existing practices in the Industry?									
OPTIONS	A	В	C	D	E	Industry				
OPTIONS	Excellent	Very Good	Good	Average	Poor	Personnels				
RESULT	1	1	0	0	0	2				
RESULI	Excellent	Very Good	Good	Fair	Poor	Total				

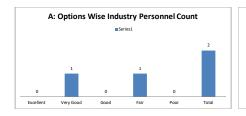






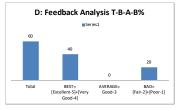


Q.NO.10	How do you rate the experiments in terms of their relevance to the real life application?										
OPTIONS	A	В	С	D	E	Industry					
OPTIONS	Excellent	Very Good	Good	Average	Poor	Personnels					
RESULT	0	1	0	1	0	2					
NESOEI	Excellent	Very Good	Good	Fair	Poor	Total					







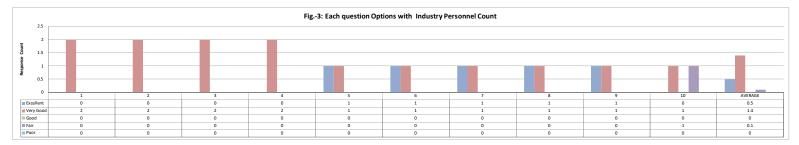


PART - D

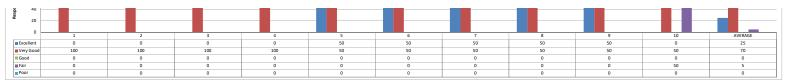
Industry Personnel Feedback on Curriculum Analysis Overall Analysis

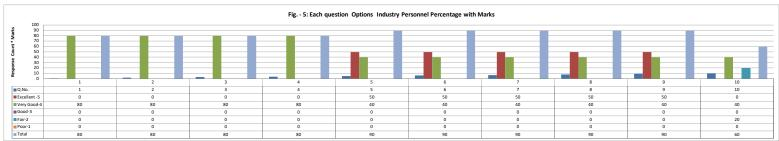















PART - E

Most Positive and Negative Response Feedback Questions - Analysis and Action Taken

Most Positive Response	flost Positive Response Feedback Questions								
Sl.No.	Q.No.	Question							
N_1	5	How do you rate the relevance of the topics to the Industry?							
N_2	9	How do you rate the applicability of the domains and the tools used for designing the experiments in terms of existing practices in the Industry?							
N_3									
		·							

Most Negative Respons	Most Negative Response Feedback Questions								
SI.No.	Q.No.	Question							
N_1		NIL							
N_2									
N_3									

SI.No.	Q.No.	Analysis	Action Taken	Feedback After Action Taken	Department	Program	Specialization	DAC No.	Page No.	Date		
N_1												
N 2												

SI.No.	Industry Personnel Details	Recommendations / Suggestion(s)	Analysis	Action Taken	Any other Remarks	Department	Program	Specialization	DAC No.	Page No.	Date	BOS No.	Page No.	Date
1	Simhadri Suresh Kumar/Senior Manager Data Science/9510000000/ssimhadri@ outlook.com	Recommended Y23 a new program which suits for industry requirements.	As per present industry requirements Courses with R-programming/Data Analytics are required.	Statistics with R-program and other computer related courses introduced.	147	Maths	M.Sc.	Computational Mathematics	1/2022-23	2	3/11/2023	11/2022-23	2	3/21/20
2														
3														

Dr. B.V. APPA RAO

Professor & Head Dept. of Mathematics KLEF, (Deemed to be University) Green Fields, Vaddeswaram-522 302, Guntur Dist., A.P., India.